FCC COMPLIANCE

NOTE: This equipment has been tested and found to comply with the limits for a Class B digital device, pursuant to Part 15 of the FCC Rules. These limits are designed to provide reasonable protection against harmful interference in a residential installation. This equipment generates, uses and can radiate radio frequency energy and, if not installed and used in accordance with the instructions, may cause harmful interference to radio communications. However, there is no guarantee that interference will not occur in a particular installation. If this equipment does cause harmful interference to radio or television reception, which can be determined by turning the equipment off and on, the user is encouraged to try to correct the interference by one or more of the following measures: • Reorient or relocate the receiving antenna.

• Increase the separation between the equipment and receiver.

· Connect the equipment into an outlet on a circuit different from that to which the receiver is connected.

Consult the dealer or an experienced radio/TV technician for help.

This device complies with Part 15 of the FCC Rules. Operation is subject to the following two conditions: (1) This device may not cause harmful interference, and (2) this device must accept any interference received, including interference that may cause undesired operation.

Caution: Modifications not authorized by the manufacturer may void users authority to operate this device. CAN ICES-3 (B)/NMB-3(B).

SAFE BATTERY USAGE

Use alkaline batteries for best performance and longer life

- Use only the battery type recommended for the unit.
- Batteries should be replaced only by an adult.
- Insert batteries with the correct polarity (+ and).
- · Do not mix old and new batteries.
- · Do not mix alkaline, standard (carbon-zinc), or rechargeable batteries.
- Do not short-circuit batteries.
- When not used for an extended time, remove batteries to prevent possible leakage and damage to the unit.
- Do not mix rechargeable and non-rechargeable batteries.
- Rechargeable batteries are to be removed from the toy before charging.
- Rechargeable batteries are to be recharged only under adult supervision.
- Do not recharge non-rechargeable batteries.
- Exhausted batteries are to be removed from the toy.
- Do not dispose of batteries in fire as they may leak or explode.

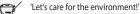
WARNING:

This product contains a Button or Coin Cell Battery. A swallowed Button or Coin Cell Battery can cause internal chemical burns in as little as two hours and lead to death. Dispose of used batteries immediately. Keep new and used batteries away from children. If you think batteries might have been swallowed or placed inside any part of the body, seek immediate medical attention.

IMPORTANT NOTES ABOUT BUTTON BATTERIES

- WARNING - KEEP BATTERIES OUT OF REACH OF CHILDREN

- Swallowing may lead to serious injury in as little as 2 hours or death, due to chemical burns and potential perforation of the esophagus.
- If you suspect your child has swallowed or inserted a button battery immediately call the 24-hour Poisons Information Centre on 13 1126 (Australia)/ your local emergency services for fast, expert advice.
- Examine devices and make sure the battery compartment is correctly secured, e.g. that the screw or other mechanical fastener is tightened. Do not use if compartment is not secure.
- Dispose of used button batteries immediately and safely. Flat batteries can still be dangerous.
- Adults shall tell potential users about the risk of button batteries and keep their children away from button cell. Adult supervision is required.



The wheelie bin symbol indicates that the product must not be disposed of with other household waste. Please use designated collection points or recycling facilities when disposing of the item. Do not treat old batteries as household waste. Take them to a designated recycling facility.

Please keep this manual as it contains important information.



www.LOLsurprise.com ©2020 MGA Entertainment, Inc. L.O.L. SURPRISE![™] and L.O.L. SURPRISE! O.M.G. OUTRAGEOUS MILLENNIAL GIRLS REMIX[™] are trademarks of MGA in the U.S. and other countries. All logos, names, characters, likenesses, images, slogans, and packaging appearance are the property of MGA.

0520-0-E/INT **Printed in China**

MGA Entertainment, Inc. 9220 Winnetka Ave. Chatsworth, CA 91311 U.S.A. (800) 222-4685

> MGA Entertainment UK Ltd. 50 Presley Way, Crownhill, Milton Keynes, MK8 0ES, Bucks, UK + 0800 521 558

The preferred method of contact for Customer Service is through our e-mail contact form at www.mgae.com

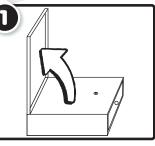
MGA Entertainment (Netherlands) B.V.

Baronie 68-70, 2404XG Alphen a/d Rijn, The Netherlands Tel: +31 (0) 172 758038 E-mail: klantenservice@mgae.com

Imported by MGA Entertainment Australia Pty Ltd Suite 2.02, 32 Delhi Road Macquarie Park NSW 2113 1300 059 676



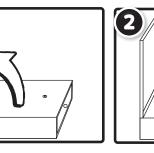
RECORD PLAYER

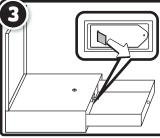




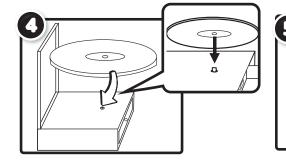
AGES 3+ ADULT SUPERVISION REOUIRED ADULT BATTERY INSTALLATION REQUIRED SKUs: 567233 / 567240 / 567257 / 567264

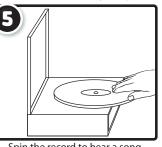
The box your doll comes in is also a record player.





Remove the pull tab on the battery compartment.



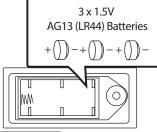


Spin the record to hear a song.

BATTERY REPLACEMENT

An adult must install fresh alkaline batteries in the record player's box should the batteries need replacing. Here's how:

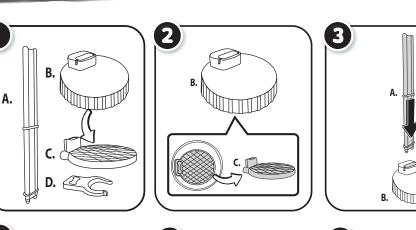
- 1. Pull out the inside box to locate the battery compartment.
- 2. Using a Phillips screwdriver (not included) remove the screw and battery compartment cover.
- 3. Install three (3) 1.5V AG13 (LR44) alkaline batteries (not included) making sure the (+) and (-) ends face the proper direction as indicated inside the battery compartment.
- 4. Replace the compartment cover and tighten the screw. Then, push in the box.

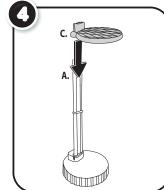


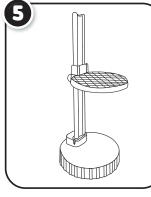


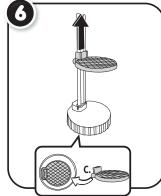
1

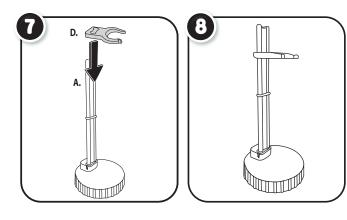
DOLL CHAIR & STAND













WY BEI SLAY WU DAY Milan we werk i Sat My Chem is fifede how wey Working that kunway

> DON'T THEY IS PLAY, ON NO VE MIGHT STEAL THE SERVI WE MIGHT STEAL THE SERVICE

> > I'M WITH WY CROW, WE RIDE WE REMIX THIS VIBE WE ROLE THE WORLD, THAT'S RIGHT WITHE LOL. SUCPRISES

VOL

Each record player has a unique piece of a song. Collect multiple L.O.L. Surprise! O.M.G. Outrageous Millennial Girls Remix[™] dolls to hear all the verses of the song "Crew Remix." For the lyrics, visit MGAE.COM



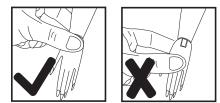
Unfold the magazine for the lyrics. Collect multiple dolls to put together all the volumes and piece together all the lyrics.



L.O.L. Surprise! Remix[™] Pets
 L.O.L. Surprise! O.M.G. Outrageous Millennial Girls Remix[™]
 L.O.L. Surprise! O.M.G. Outrageous Millennial Girls Remix[™]
 2020 Collector Edition

IMPORTANT INFORMATION

Illustrations are for reference only. Styles may vary from actual contents.
Please keep this manual as it contains important information.
Doll stand can be both a stand and a chair.
The seat (C) is stored under the base (B).
For added support when doll is sitting, add the c-clip (D).
Keep moisture away from the battery compartment.



TIP: When removing the hands to dress doll, pinch the wrists' joints and gently pull. DO NOT PULL FROM THE FINGERS.